



in partnership with

GOURMET POPCORN

SUPPORT A SCOUT WITH POPCORN

The CAMP MASTERS online store has officially opened! What does this mean for your popcorn goals?

- You can email your personal ordering link with friends and family.
- You can host a Virtual Popcorn Party!
- You can post on your and your parent's social media accounts.
- You can video chat with past customers, friends and family.
- You can ask local businesses to support your sales.
- You can build your own "popcorn squad" to promote your sale.
- And so much more with the instructions found in this guide.

But FIRST ... make SURE you set up your Scout Account at CAMPMASTERS.ORG



REGISTER / UPDATE YOUR SCOUT ACCOUNT

Click here to visit Ordering.CAMPMASTERS.org - This will bring you to the login screen. Click the blue button: Scout's Register / Find Your Account Here! Registering as:* 1. On the registration form, choose ... Scout if you have your own email Parent/Guardian or Parent / Guardian if using their email Are you 13 or older?:* Select Your Age ... **Complete the form and submit.** If you see a message that says you've previously registered, skip to step 8. Otherwise, go to step 6. Head over to your email inbox and look for the email titled: CONFIRM YOUR EMAIL TO COMPLETE YOUR REGISTRATION Confirm your email to complete your registration > Camp Masters Customer Service < customerservice@campmasters.org> to steph -Note: Only click this link if you recently registered as a scout in the Camp Masters popcol Click here to complete your registration. Click on the link in the email.

ALREADY REGISTERED WITH CAMP MASTERS?

8. If you see this message, there are a few more steps. Otherwise, you can skip to the next page.

Looks like you're already registered.

You can go ahead and sign in, or register again to make sure you're in the right unit.

- 9. If you're with the same Unit, click the green Sign In button. If you've changed Units (or are unsure what Unit you are assigned to in CAMP MASTERS), Click the blue Register button.
- Register Sign In

- 10. If you clicked the blue Register button, you'll need to search for your Unit. Type your Unit, State or Council name to find your correct Unit.
- Let's find your unit! Q Search for your unit.
- 11. Select your correct Unit from the dropdown list and click Register.
- 12. Head over to your email inbox and look for the email titled: CONFIRM YOUR EMAIL TO COMPLETE YOUR REGISTRATION

Confirm your email to complete your registration >

Camp Masters Customer Service < customerservice@campmasters.org> to steph -

Note: Only click this link if you recently registered as a scout in the Camp Masters popcorn ordering system.

Click here to complete your registration.

Click on the link in the email.

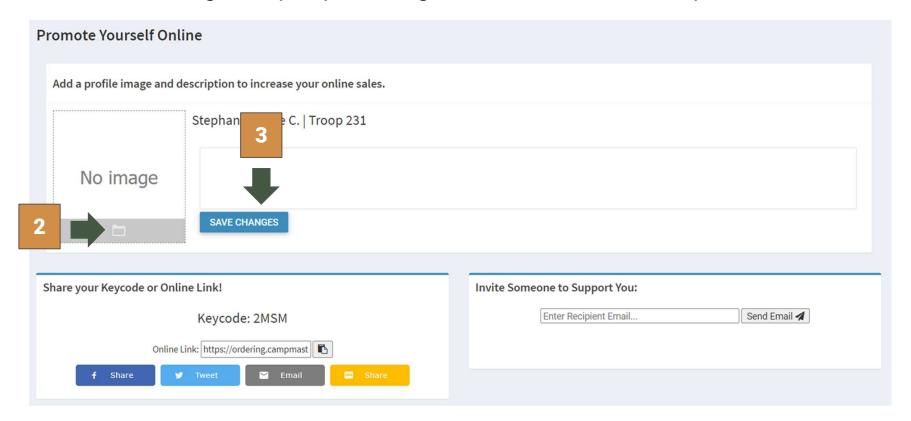


TIME TO COMPLETE / UPDATE YOUR SCOUT BIO

1. From the Dashboard, click on ! Setup Your Online Profile under the orange To Do dropdown.



- Click on the folder icon to add your picture. If you don't have one, take
 one outside with a nice background using a phone or digital camera.
 Choose your picture file to upload. Then click the submit button. You'll receive a green
 confirmation banner once the changes have saved.
- 3. Click Save Changes and your profile image is all done. Now let's create your Scout Bio.



TIME TO COMPLETE / UPDATE YOUR SCOUT BIO

5. In the empty box below your name, click in the box to begin typing. This is your introduction to potential supports so be sure to make a great first impression. Here's a template to get started.

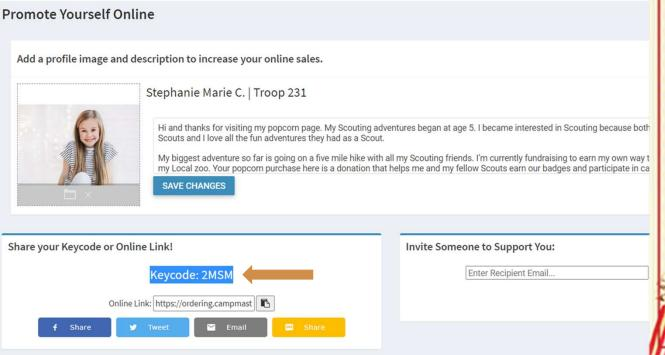
inte	and thanks for visiting my popcorn page. My Scouting adventures began at age I became erested in Scouting because 	
Му	/ biggest accomplishment / adventure so far is	
ľm	currently fundraising to earn my own way to	
You	ur popcorn purchase here is a donation that helps me and my fellow Scouts	
Υοι	ur support means very much to me because	
 You	u'll help me out today, won't you?	
Promote Clic	u'll help me out today, won't you? The Yourself Online The Kok the Save Changes button and you're done! Now it's time to promote your popcorn sale. The profile image and description to increase your online sales.	
Promote Clic	u'll help me out today, won't you? The Yourself Online The Control of the Save Changes button and you're done! Now it's time to promote your popcorn sale.	5

PROMOTING POPCORN | HANGERS & CARDS

Parents: check with your Unit Leader or Popcorn Kernel for specifics on acquiring these items.

HEY SCOUTS! It's time to let your neighbors know IT'S POPCORN TIME! And to keep everyone safe, you can use these door hangers provided by your Unit.

- 1. Add your name and other information to the front of the door hanger or card with a dark marker.
- 2. Get your personal Key Code (found by clicking "Promote Yourself Online" from your CAMP MASTERS dashboard).





PROMOTING POPCORN | HANGERS & CARDS

3. Add your Key Code to the card plus a phone number on the back of the door hanger with a dark marker.

Your Unit Leader will have a personalized version of the door hanger with available products and images added.

- 4. Now you're ready to pass out these hangers and cards.
 - Hangers are great on door knobs or use a rubber band to attach on mailbox flags of houses in your community.



 Ask the property manager if you can leave hangers or cards in the mailboxes / doors in apartments or condo communities.

Remember to be respectful of others property by using sidewalks and gaining permission before distributing.

 Deliver to local businesses (like gas stations) and ask them to post or leave a stack of cards at the checkout.

Ask a local realtor to help by giving a hanger or card to their clients who recently purchased a home in the area.

O Post to bulletin boards or other public announcement spaces in your community.

PRINT YOUR OWN HANDOUT CARDS HERE:

VistaPrint (100 for \$15)



PROMOTING POPCORN | WINDOWS & CARS

HEY PARENTS! A great way to help support your Scout is when you're driving around town.

Add a bumper magnet to the back of your vehicle (<u>about \$15 from VistaPrint</u> for one). When stopped or parked around town, you're community will know it's POPCORN time!

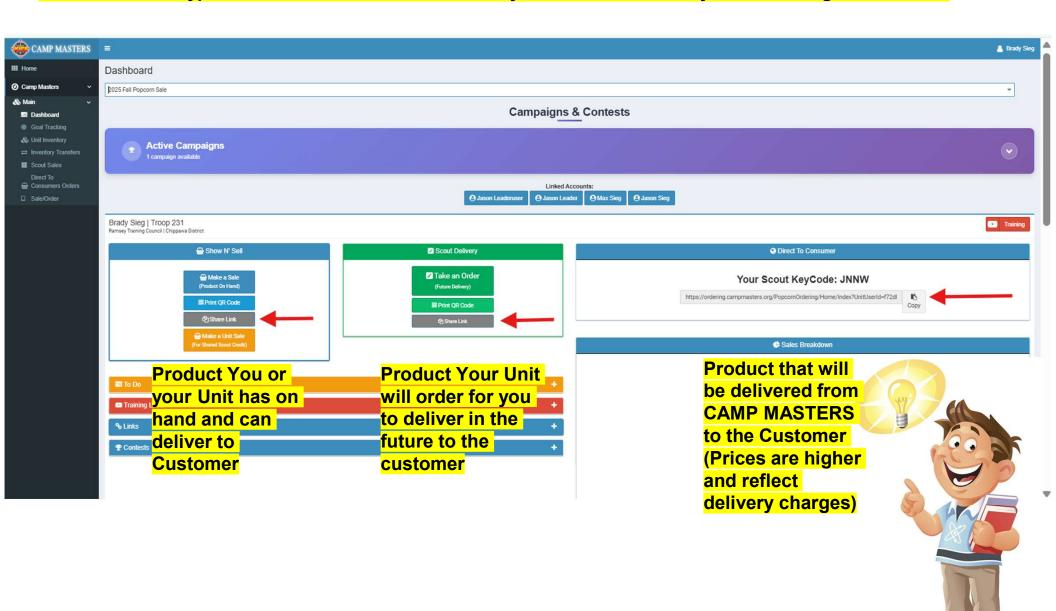
Just print with or add your Scouts Key Code in permanent marker and stick on the back of your car!

You can also display this as a static cling sign in any window of homes or businesses in your community. (about \$15 from VistaPrint for one)



PROMOTING POPCORN | SOCIAL MEDIA POSTS

Three Different Types of Links to Share and Promote your sale. Make Sure you use the right Order Link!



PROMOTING POPCORN | SOCIAL MEDIA POSTS

Let's Connect Online! It's time to let your family, friends and followers help support your popcorn sale. Make a post to your social profile or send a direct message to ask for their support.

- 1. Make sure you have your Key Code and Correct Order Link from CAMP MASTERS.
- 2. Did you know? You can also share to Facebook and Twitter, just copy your CAMP MASTERS Direct-to-Consumer ordering link and keycode, and make a post online!
- 3. CAMP MASTERS is providing the social content for you https://www.campmasters.org/scouts-families. Check back often as new post templates are added throughout the sale.
- 4. Be sure to ask others to share your message on their own accounts too! We're all 'Supporting a Scout' together.

FUN TIP: You can also use this <u>email template</u> to send direct or private messages using your social media account!



PROMOTING POPCORN | SEND EMAILS

Make a list and send it twice! Email is a great way to ask friends and family personally for their support of your Scout. There are multiple ways to make a connection!

- 1. Make a list of friends and family you think will support you in the popcorn sale. Try and list as many as you can think of in 5 minutes.
- 2. Then, you can copy your Direct-To-Consumer Order Link and send a personalized message from your inbox. CAMP MASTERS offers a great template to get you started.



3. After a few days, send the <u>follow up message</u> to anyone you haven't heard from. Sometimes people get busy and forget. Or don't have time to order right when you email them. It's OKAY to gently remind them of your request for their support.

PROMOTING POPCORN | POPCORN SQUAD

CREATE YOUR POPCORN SQUAD! Ask your friends, family and neighbors to help spread the word about your popcorn sale!

- 1. Make a list of everyone you can think of in 5 minutes who would happily tell others about your popcorn sale.
- 2. Reach out to them personally and ask for their support. Here are just a few of the ways they can serve on your popcorn squad:
 - Distributing cards or door hangers where they live and work.
 - Sharing posts on their social media accounts.
 - Hosting a virtual popcorn party with you.
 - Emailing your online ordering link to people they know.
 - Asking their boss and co-workers to Support a Scout this year.
- 3. Think of fun challenges or ways you can help your popcorn squad celebrate their hard work and contribution to your popcorn fundraising success!



PROMOTING POPCORN | LOCAL BUSINESSES

ASK LOCAL BUSINESS OWNERS FOR THEIR SUPPORT! The people who own a business in your town or county are always looking for ways to give back. Give them a call and let them know you'd like their support in the popcorn sale.

- 1. Research local businesses within your town that you think would be a great popcorn partner.
- 2. Ask for the owner or manager when you call. Be sure to introduce yourself by name and give the reason for your call.

Hi! My name is Caleb and I am a Scout with local Troop 321. I'm calling to speak with the owner about supporting my Unit this fall through our popcorn fundraiser. It's helping me earn my own way to ______. Do they have five minutes to help me?

- 3. If they aren't available, leave a message asking them to call you back. When you do connect with them, let them know:
 - What you're doing fundraising by selling popcorn
 - O Who it supports your local Scouts
 - Why it matters why Scouting is important to you
 - And how they can help
 - Purchasing popcorn for themselves, their clients or employees
 - Displaying your Scout Card at their location
 - Displaying a window sign at their location
 - Promoting the popcorn sale to their personal contacts



PROMOTING POPCORN | KEEP A LIST

BEFORE THE SALE ENDS! Keep a list of everyone who ordered popcorn from you throughout the sale this year. Here's how it can help you sell more popcorn.

- 1. Add the date and what they ordered from you. In a few weeks, send a quick email follow up and see if they need to restock. Our yummy popcorn goes fast; and only comes around once a year.

 Make sure your friends, family and neighbors don't run out!
- 2. Reach out to everyone on your list a few days before the sale ends to capture any final orders they might want to make. This can be for take orders or online orders.



PRO SELLER TIP!

Save this list and use it to kick off next year's popcorn sale. You'll have an instant customer base to start fundraising with. And you'll be able to let them know what they ordered and enjoyed last year.